PANEL . COLLECTION .

HALLMARK Panels
Valletta House,
Valletta Street,
Hull, East Yorkshire
HU9 5NP

Email: enquiries@hallmarkpanels.com

Web: www.hallmarkpanels.com

Tel: +44 (0)1482 703 222

Fax: +44 (0)1482 701 185







© Hallmark Panels Limited 2015 - Due to the limitations in photographic and printing processes, actual door panel and glass colours may vary from those illustrated in this brochure and should be used for guidance purposes only. Letterplate positioning is illustrated for guidance only. The actual fitted position will be subject to door width and height restrictions and constraints. Hallmark Panels Limited reserve the right to change product specifications without prior notice.



Signature CLASSIC COLLECTION

The timeless quality of a classic design. The Signature Collection is a range of clean, fresh PVCu door panel designs, suited to both a modern or more traditional home setting.



ELTON 1 Glazed





GOODWOOD 1 Glazed



HANBURY 1 Glazed



WINSLOW 2 Glazed



HAGLEY 2 Glazed



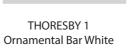


HEATON 1 Georgian Bar



HANBURY 3 Glazed







BRAMALL 1 Georgian Bar Georgian Bar



CHAMBORD 8 Glazed

BACKING GLASS OPTIONS

NEWBY 1

Georgian Bar



Arctic

Cotswold



Chantilly



Stippolyte

ELTZ 2



Digital

Traditional PANEL COLLECTION

The Traditional Collection of door panels features a range of vibrant, handmade lead and film designs with many incorporating glass bevel elements to further enhance the aesthetic quality of the door.



HANBURY 1 House Number



HAGLEY 2 Diamond Lead



ARLEY 1 Diamond Lead



BELGRAVE 1 Diamond Lead



CARLTON 1 470 **Shetland Rose** Leaded on Minster Glass



WINSLOW 4 Red Diamond



HAGLEY 2 Climbing Rose



GOODWOOD 1 Valour



Rose



KIRKLEY 1 Bulls Eye (No backing glasss option or leading available)



KENILWORTH 1 Single Rose



BRAMALL 1 Islay Rose



HANBURY 3 Rose



WHITLEY 1 **Tudor Lead**

TRIPLE GLAZED COMFORT & SECURITY

Outstanding quality. The triple glazed collection give you not only added security and peace of mind but also increased efficiency and energy savings.



CARLTON 1 Florin



THORESBY 1 Ducat Platinum



HAGLEY 2 Talonas



HANBURY 3 Lira



KENILWORTH 1 Haematite

CRYSTAL BEVEL COLLECTION

The Crystal Bevel Collection is our range of panels incorporating a selection of crystal effect bevels. Each bevel throws a prism of light when they catch the sun, making them great for bright, sunlit entrance halls.



RAGLEY 2 Olivine



GOODWOOD 1 Petolite



BURGHLEY 1 Euclase



WINSLOW 4 Zirconia



HAGLEY 2 Jet



HANBURY 3 Agate



HANBURY 3 Opal



CARLTON 1 Celestine



KENILWORTH 1 Danburite



BRAMALL 1 Pyrope



NORMANBY 2 Barite



NORMANBY 2 Vivianite



CARLTON 1 Lansonite



THORESBY 1 Aragonite



CARLTON 1 Ebony

OPAQUE Collection Fusion Tiles

The Fusion Opaque range is a linear collection of door panels featuring sleek, modern sandblasted glass designs, complimented and subtly accented with a range of fusion glass tile designs.



HANBURY 1 Mediterranean



CARLTON 1 Mediterranean



KENILWORTH 1 Mediterranean



HANBURY 3 Mediterranean



MONTI 1 Fusion Blue 29



ELTZ 2 Polar



AVIGNON 2 Metz Black



CHEVERNY 1 Tanzlina



BRAMALL 1 Palermo



OAKWELL 1 Kupang



HAGLEY 2 Astana



BRAMALL 1 Keltie



NORMANBY 2 Timor



BURGHLEY 1 Tahoe Green



HAGLEY 2 Sophia

KENILWORTH 1 Marmion Red

Coloured Tiles

& Cadram Detailing



WHITLEY 1 Marmion Green



HAGLEY 2 Marmion Blue



RAGLEY 2 Marmion Black



HANBURY 3 Perugia

11



CARLTON 1 Morel Green



CARLTON 1 Marmion Black



KENILWORTH 1 Morel Black



HAGLEY 2 SB Anne



CARLTON 1 SB Climbing Rose



HAGLEY 2 SB Margaret

SB Mary





BICTON 1 SB Victoria



CARLTON 1 SB Cluster



NEWBY 1 SB Diamond



HANBURY 3 SB Diamond



HANBURY 3 SB House Number



CARLTON 1 SB Catherine

THE INVERTED COLLECTION



ASTON Solid

STANFORD Solid



The Inverted Collection is an exciting range of PVCu door panels that use an inverted vacuum mould during manufacture. The profile contours are inverted into the panel face, rather than standing proud, offering a distinctive, recessed panel contour.



ASTON 3 Laxton Black Glass



Whitton Victoria Glass



BROUGHTON 1 Thealby Red Glass



HARDFORD 2 Roxby Blue Glass



STANDFORD 4 Coleby Black Glass

Please note that our coloured panels are manufactured using COOLSKIN laminate skins and as such there may be a slight colour and grain variation from your chosen sash foil finish.

THE DESIGNER COLLECTION

ALBERG 1 MOLVINO 1 ELORN 1 LEVI 1 Glazed Glazed Glazed Glazed

SUMMIT 6

Glazed

NEOPSLOPE 3


Glazed

CHAMONIX 3

Glazed

The Designer Collection is a desirable range of modern living PVCu panel designs incorporating stainless steel glazing trims complimented with clean, architectural sandblasted glass.









COURCHEVEL 3 Cream RAL1015

ZERMATT 3 Red

ELORN 1

Mahogany 013

*Stainless Steel Trims Will Incur a Surcharge

AVORIAZ 1 Anthracite

VILIARS 1 Chartwell Green







MERIBEL 4 Irish Oak



LIVIGNO 1



LIVIGNO 1 Sherwood Oak

TIGNES 5 Mahogany 021

CERVINIO 1

Glazed

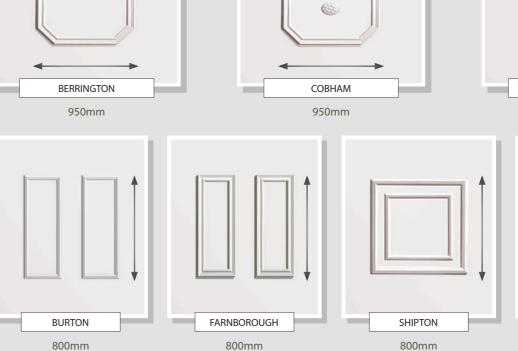
MELBOURNE NEWARK SOPWELL 515mm 525mm 525mm 2100mm x 900mm CARLTON WINSLOW RAGLEY SIDE PANELS ARE SUPPLIED 900mm x 2100mm HAREWOOD 850mm 750mm Not available in Woodgrain 2100mm x 900mm ABBERLEY 2100mm x 900mm WALCOT RAMSIDE NEWARK

CONSERVATORY QUARTER & SIDE PANELS

Designed to compliment our range of door panels, we also produce an extensive range of half, quarter and conservatory sheet panels.

> HOUGHTON 800mm





FENTON

SUDBURY

800mm

CHARTWELL

MELBOURNE

SOPWELL

2100mm x 900mm



As well as our ever popular standard white panels, all panels are also available in a choice of 9 COOLSKIN Colours and 5 Woodgrain effect colour options.



ACCESSORIES




We stock a wide range of door panel accessories, catering for all tastes and styles-Matching letterplates door knockers numerals and spyhole fittings are all available



SECURITY

Panels can be manufactured with 4mm^{, 9}mm or Solid MDF cores for added security Surcharges apply Please ask for full details.



HALF DOOR GLAZING & PANELS



Rear door half panels are an ever popular choice for our customers. We have special panel offers available to trade partners looking to buy in quantity, making door production more profitable and convenient. As with all our panel products, half panels can be reinforced with 4mm, 9mm or solid MDF cores for a surcharge. See pages 17 & 18 for our full range of half panel designs.



Sealed Unit Manufacturing & Glass Toughening Plant

- Toughened & Laminated Glass
- Clear & Decorative Glass Sealed Units
- SGG Planitherm® TOTAL+
- ACG Planibel® A
- Pilkington Optiwhite™
- Pilkington Low E™
- Fast⁷ Efficient CNC Glass Cutting
- Shaped and Bespoke Glass Services



Toughened Glass Solutions Ltd, the latest company to join Hallmark Group Products, a manufacturer of insulated-in-glass sealed units and thermally thoughened safety glass products for the building, construction and double glazing industries.





QUOTATIONS & ORDERING 24/7



EASIER. FASTER. NOW

Composite Doors | UPVC Panels | Aluminium Panels



Aluminium Building & Construction Panels

Hallmark Group Products manufacture an extensive range of bonded and powder coated, highly thermally efficient architectural building panel products for the construction, local authority and refurbishment industries.

Durable & Efficient Quality & Choice